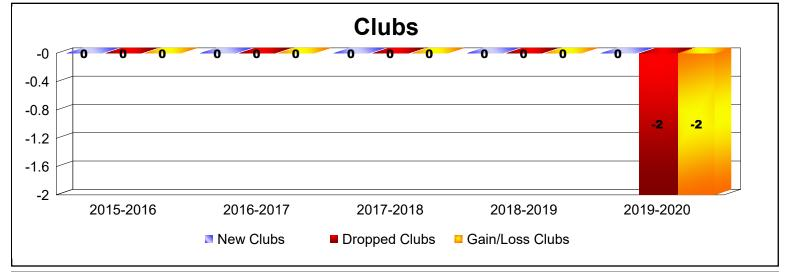
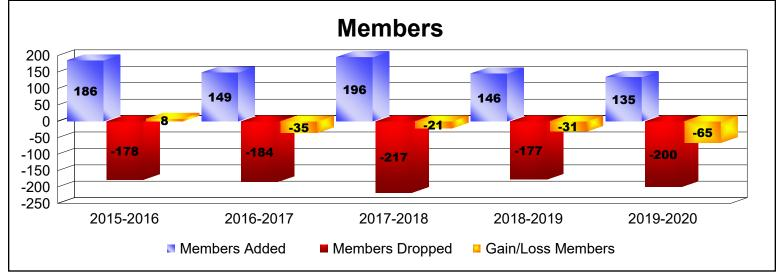
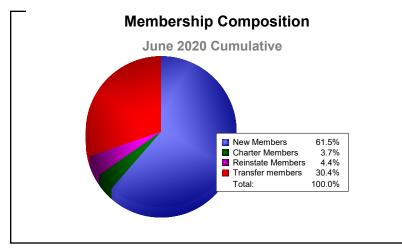
District 104 E

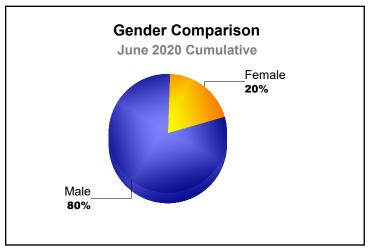
As of June 2020 Cumulative

Year	New Clubs	Dropped Clubs	Gain/ Loss Clubs	New Members	Charter Members	Reinstate Members	Transfer Members	Total Member Added	Total Members Dropped	Gain/ Loss Members
2015-2016	0	0	0	153	16	3	14	186	-178	8
2016-2017	0	0	0	138	0	6	5	149	-184	-35
2017-2018	0	0	0	140	7	2	47	196	-217	-21
2018-2019	0	0	0	119	3	4	20	146	-177	-31
2019-2020	0	-2	-2	83	5	6	41	135	-200	-65
Average	0	0	0	127	6	4	25	162	-191	-29









MBR0065 Page 1 of 1 7/7/2020 3:45:22AM